

# Fry Station Solutions

Supermarkets & Delis Restaurants & Cafés • Clubs & Bars



**GRFF** in optional Brilliant Blue and **UGFF** in optional Glossy Gray pg. 2



**GRFFL** with optional 9" display sign holder (sign not included), *Designer* Warm Red color and accessory food pan pg. 2



**MPWS-36** shown with optional fry bin insert and scoop holder pq. 4



**GRFHS-PT26** with accessory 8 pleat hardcoated fry box ribbon (scoop not included) pg. 5



GRFHS-PTT21 pg. 5



**GRFSCL-18** with swing-away post mount, cord with plug and accessory food pan pg. 5

## Fry Station Solutions

#### Portable Foodwarmers

Opt for the versatility of Hatco's Glo-Ray® and Ultra-Glo® Portable Foodwarmers. With heat from above, below or both, these foodwarmers offer design flexibility without sacrificing food product quality. Ideal for use next to fry stations, drive-through windows and service areas that require frequent and easy access.



- Portable ready to plug in and use
- Versatile available in many sizes, styles and heat sources to fit your needs
- Flexible both top and bottom heat available
- Available with incandescent bulbs containing special protective coating to guard against food contamination
- Ceramic heating elements provide more distance between the heat source and the holding pan (UGFF series only)
- Toggle switch is standard; infinite switch optional on GRFF series
- All base heat units (GR-B, GRFFB and UGFFB) have a preset automatic thermostat to maintain consistent temperatures





GLO-RAY® PORTABLE FOODWARMERS						
Model	No. of Bulbs	<b>Dimensions</b> W x D x H	<b>Voltage</b> Single Phase	Watts	Ship Weight	
GR-B	-	12 <sup>3</sup> / <sub>4</sub> " x 22" x 2 <sup>1</sup> / <sub>4</sub> "	120	250	16 lbs.	
GRFF	_	123/8" x 24" x 157/8"	120	500	16 lbs.	
GRFFL	2	12¾" x 24" x 15¾"	120	620	18 lbs.	
<b>GRFFB</b> §	-	12¾" x 24" x 16"-20"	120	750	26 lbs.	
<b>GRFFBL</b> §	2	12¾" x 24" x 16"-20"	120	870	31 lbs.	

<sup>§</sup> Standard clearance is 14". Specify 12" or 16" if required.

#### All Glo-Ray® Portable Foodwarmer Models Feature:

Plug: NEMÁ 5-15P.

Models Shipped with: 6' cord and plug.

Cord Location: GR-B, GRFFB, GRFFBL: Back, lower middle. GRFF, GRFFL: Back, upper middle. ONE YEAR ON-SITE PARTS AND LABOR WARRANTY, PLUS ONE ADDITIONAL YEAR PARTS-ONLY WARRANTY ON ALL GLO-RAY® METAL SHEATHED HEATING ELEMENTS.

#### **ULTRA-GLO® PORTABLE FOODWARMERS WITH CERAMIC ELEMENTS**

	No. of	Dimensions	Voltage		
Model	Bulbs	WxDxH	Single Phase	Watts	Ship Weight
UGFF	_	123/8" x 221/4" x 187/8"	120	750	15 lbs.
UGFFL	2	123/8" x 221/4" x 187/8"	120	870	19 lbs.
UGFFB	-	12¾" x 22½" x 22"	120	1000	26 lbs.
LIGEERI	2	123//" x 221//" x 22"	120	1120	31 lbs

#### All Ultra-Glo® Ceramic Portable Foodwarmer Models Feature:

Plug: NEMA 5-15P.

Models Shipped with: 6' cord and plug. Cord Location: UGFF, UGFFL: Back, upper middle. UGFFB, UGFFBL: Back, lower middle.

**OPTIONS AND ACCESSORIES – PAGE 3** 

ALL CERAMIC HEATING ELEMENTS WARRANTED AGAINST BURNOUT FOR ONE YEAR.



RED	Warm Red
BLACK	Black
GRAY	Gray Granite
WHITE	White Granite
NAVY	Navy Blue
GREEN	Hunter Green
COPPER	Antique Copper
loss Finishes (	one color per unit, heated base is not painted) – Non-standard colors are non-returnable –
RRED	Radiant Red
GGOLD	Gleaming Gold
GGRAY	Glossy Gray
uuiini	
	Brilliant Blue
BBLUE BBLACK	
BBLUE BBLACK	Brilliant Blue Bold Black
BBLUE BBLACK Clearance (from	Brilliant Blue
BBLUE BBLACK Clearance (from 12"	Brilliant Blue Bold Black
BBLUE BBLACK Clearance (from 12" 14"	Brilliant Blue Bold Black
BBLUE BBLACK Elearance (from 12" 14" 16"	Brilliant Blue Bold Black  bottom of Glo-Ray® to top of heated surface) (GRFFB, GRFFBL only) – 14" standard –
BBLUE BBLACK !learance (from 12" 14" 16" IGN HOLD	Brilliant Blue Bold Black  bottom of Glo-Ray® to top of heated surface) (GRFFB, GRFFBL only) – 14" standard –
BBLUE BBLACK Elearance (from 12" 14" 16" IGN HOLD	Brilliant Blue Bold Black  In bottom of Glo-Ray® to top of heated surface) (GRFFB, GRFFBL only) – 14" standard –  Sign Holder for GRFFL Model with Back Toggle only (requires 9"W x 5½"H x ½"B Sign which is not included and adds 3" to height of unit
BBLUE BBLACK Elearance (from 12" 14" 16" IGN HOLD	Brilliant Blue Bold Black  In bottom of Glo-Ray® to top of heated surface) (GRFFB, GRFFBL only) – 14" standard –  Sign Holder for GRFFL Model with Back Toggle only (requires 9"W x 5½"H x ½6"D Sign which is not included and adds 3" to height of un Infinite Control (not available on Models GR-B, UGFFL, UGFFB or UGFFBL)
BBLUE BBLACK Elearance (from 12" 14" 16" IGN HOLD NF AL	Brilliant Blue Bold Black  In bottom of Glo-Ray® to top of heated surface) (GRFFB, GRFFBL only) – 14" standard –  Sign Holder for GRFFL Model with Back Toggle only (requires 9"W x 5½"H x ½6"D Sign which is not included and adds 3" to height of un Infinite Control (not available on Models GR-B, UGFF, UGFFL, UGFFB or UGFFBL) Halogen Bulb in lieu of standard Display Light (60 Watt)
BBLUE BBLACK Clearance (from 12" 14" 16" IGN HOLD WF IAL	Brilliant Blue Bold Black  In bottom of Glo-Ray® to top of heated surface) (GRFFB, GRFFBL only) – 14" standard –  Sign Holder for GRFFL Model with Back Toggle only (requires 9"W x 5½"H x ½6"D Sign which is not included and adds 3" to height of un Infinite Control (not available on Models GR-B, UGFF, UGFFL, UGFFB or UGFFBL)  Halogen Bulb in lieu of standard Display Light (60 Watt)
BBLUE BBLACK Clearance (from 12" 14" 16" GIGN HOLD NF	Brilliant Blue Bold Black  In bottom of Glo-Ray® to top of heated surface) (GRFFB, GRFFBL only) – 14" standard –  Sign Holder for GRFFL Model with Back Toggle only (requires 9"W x 5½"H x ½6"D Sign which is not included and adds 3" to height of un Infinite Control (not available on Models GR-B, UGFF, UGFFL, UGFFB or UGFFBL) Halogen Bulb in lieu of standard Display Light (60 Watt)

## Multi-Product Warming Stations

Hatco's Multi-Product Warming Station safely holds hot fried foods at optimum serving temperatures in kitchen work areas. The unit is designed for maximum durability and performance with minimum maintenance.



- Easy access to food product
- Coated shatter-resistant incandescent lights enhance brilliant product display while safeguarding food from bulb breakage
- Six overhead ceramic heating elements are adjusted by two separate electronic infinite controls – one for the rear elements and one for the front elements
- Thermostatically controlled base heat assures safe serving temperatures
- All stainless steel construction
- Master On/Off rocker switch

#### **ENDLESS POSSIBILITIES OF CONFIGURATION**

Incremental spacing between portable dividers is 51/8"



Shown with optional fry bin insert and scoop holder



Shown with optional fry pans, fry ribbon on angled riser and scoop holder



Shown with optional fry pans, angled riser and scoop holder (plastic food pans not available).



Shown with fry ribbons on angled risers, fry pan and scoop holder (plastic food pans not available).

MULTI-PRODUCT WARMING STATIONS						
Model	No. of	Dimensions	Watts			
Model	Bulbs	WxDxH	120/208V	120/240V	Ship Weight	
MPWS-36	4	373/8" x 2411/16" x 323/4"	2773	2755	152 lbs.	
MPWS-45	4	45 <sup>3</sup> / <sub>8</sub> " x 24 <sup>1</sup> / <sub>16</sub> " x 32 <sup>3</sup> / <sub>4</sub> "	2799	2780	170 lbs.	

#### All Multi-Product Warming Station Models Feature:

Plug: NEMA L14-20P.

Models Shipped with: 4" adjustable legs. Cord Location: Back side, upper left corner.

#### **OPTION CAPACITIES**

Model	Fry Pan with Trivet	Angled Risers
	1	3
MPWS-36	2	1
	0	5
	1	4
MPWS-45	2	2
	0	6

#### **OPTIONS** (available at time of purchase only) Halogen Bulb in lieu of standard Display Light (60 Watt) HAL Full Fry Bin Insert for MPWS-36 unit only (includes Drip Tray, Perforated Insert and 3 Dividers) Full Fry Bin Insert for MPWS-45 unit only (includes Drip Tray, Perforated Insert and 4 Dividers) MPWS36BIN MPWS45BIN MPWS36BIN ACCESSORIES (available for purchase at any time) FHS4B0X Four Pleat Hardcoated Fry Box Ribbon - 10% W x 5"D x 1%"H FHS5BAG Five Pleat Hardcoated Fry Bag Ribbon - 111/4"W x 5"D x 17/8"H 5BH 5" Side-by-Side Bag Holder FHS-SH Scoop Holder **FHS-SH** MPWS-RISER Angled Riser Fry Pan and Trivet MPWS-PT **FOOD PANS AND TRIVETS - PAGE 7** MPWS-RISER



ALL CERAMIC AND BLANKET HEATING ELEMENTS WARRANTED AGAINST BURNOUT FOR ONE YEAR.



#### Glo-Ray® Fry Stations

Hatco offers convenient Glo-Ray® Fry Stations that can be placed where they are most needed – next to a fryer! Glo-Ray heat technology offers the ability to keep fried foods at optimum temperatures, ready to serve, without cooking or drying them out.

GRFHS-21 with optional right-hand cutout for fry basket and accessory fry ribbon (left-hand cutout also available)



- Accessory hardcoated fry ribbons stage boxed or bagged products for quick-service areas
- Thermostatically-controlled heated base maintains uniform holding temperatures from below (GRFHS series)
- Portable models including pass-through style (GRFHS series)
- Sectional divider permits holding of multiple products simultaneously (GRFHS series)
- Ceramic elements and slotted holding bin prevent soggy product (GRFHS series)

- Accessory hardcoated fry ribbons absorb more radiant heat than stainless steel, can be up to 15° to 20°F hotter (GRFHS series)
- Fry Station Warmers (GRFSC, GRFS series) feature a built-in top heat source and a swing-away post mount
- GRFSC series available with ceramic heating element, while the GRFS series has metal sheathed or ceramic heating elements
- Variety of clearances (GRFS series)
- GRFS series has power toggle switch, cord and plug, plus optional infinite control







P	ORTA	BLE	FRY I	HOLDI	NG ST.	ATIONS

-					
Model	No. of Bulbs	<b>Dimensions</b> W x D x H	<b>Voltage</b> Single Phase	Watts	Ship Weight
GRFHS-16*	2	16¾" x 22" x 22¾6"	120	1090	51 lbs.
GRFHS-21*	2	21¾" x 28½" x 22¾"	120	1200	63 lbs.
GRFHS-22*	2	215/8" x 18" x 175/16"	120	1030	44 lbs.
GRFHS-26 *	2	26 <sup>7</sup> / <sub>16</sub> " x 23 <sup>7</sup> / <sub>16</sub> " x 22 <sup>3</sup> / <sub>4</sub> "	120	1200	66 lbs.
GRFHS-PT16 <sup>▲</sup>	2	21 <sup>5</sup> / <sub>8</sub> " x 23 <sup>1</sup> / <sub>4</sub> " x 24 <sup>5</sup> / <sub>8</sub> "	120	1090	60 lbs.
GRFHS-PT26 <sup>▲</sup>	2	29 <sup>7</sup> / <sub>8</sub> " x 22 <sup>7</sup> / <sub>16</sub> " x 24 <sup>5</sup> / <sub>8</sub> "	120	1440	64 lbs.
GRFHS-PT26▲■	2	29 <sup>7</sup> / <sub>8</sub> " x 22 <sup>7</sup> / <sub>16</sub> " x 24 <sup>5</sup> / <sub>8</sub> "	120	1440	64 lbs.
GRFHS-PTT21*	2	22¾" x 38" x 22½"	120	1740	100 lbs.

- \* Add 1/3/4" to width if ordering Scoop Holder.
- ▲ Scoop Holder standard.
- 6" deep base in lieu of standard 4" base.

#### All Fry Holding Stations Feature:

Plug: NEMA 5-15P. (GRFHS-PTT21 uses NEMA 5-20P in Canada.)

Models Shipped with: One slotted holding bin and one sectional divider.

Cord Location: GRFHS-16, -21, -22, -26, -PT16, -PT26: Back side, lower right corner.

GRFHS-PTT21: Lower right-hand side.

ALL CERAMIC AND BLANKET HEATING ELEMENTS WARRANTED AGAINST BURNOUT FOR ONE YEAR.

ONE YEAR ON-SITE PARTS AND LABOR WARRANTY, PLUS ONE ADDITIONAL YEAR PARTS-ONLY WARRANTY ON ALL GLO-RAY® METAL SHEATHED HEATING ELEMENTS.

FRY STATION WARMERS							
Model	No. of Bulbs	<b>Dimensions</b> W x D x H	<b>Voltage</b> Single Phase	Watts	Ship Weight		
GRFSC-18 <sup>-</sup>	_	6" x 18" x 191/4"-221/2"	120	750	11 lbs.		
GRFSCL-18 <sup>□</sup>	2	9" x 18" x 191/4"-221/2"	120	870	13 lbs.		
GRFSCR-18 <sup>□†</sup>	-	6" x 18" x 191/4"-221/2"	120	750	12 lbs.		
GRFSCLR-18 <sup>□†</sup>	2	9" x 18" x 191/4"-221/2"	120	870	14 lbs.		
GRFS-24°	_	6" x 24" x 12½"-15½"	120	500	10 lbs.		
GRFSL-24°	2	9" x 24" x 12½"-15½"	120	620	13 lbs.		
GRFSR-24 <sup>○†</sup>	-	6" x 24" x 12½"-15½"	120	500	10 lbs.		



**GRFS, GRFSL, GRFSC, GRFSCL** with swing-away post mount and cord with plug

- $^{\square}$  Specify clearance of 16¾", 18" (standard) or 20" when ordering.
- <sup>†</sup> Fry Station Warmer without cord and plug, UL Recognized. Supply wires through mounting post.

9" x 24" x 121/2"-151/2"

Specify clearance of 10", 11", 12" or 13" (standard) when ordering.

#### All Fry Station Models Feature:

Plug: NEMA 5-15P.

GRFSLR-24<sup>o†</sup>

Toggle Switch Location: Ceramic Heating Element Models: Back of unit.

Metal Sheathed Heating Element Models: Front of unit.

Cord Location GRFSC-18, GRFSCL-18, GRFS-24 and GRFSL-24: Back, upper middle.

#### **OPTIONS AND ACCESSORIES - PAGE 6**



ALL CERAMIC HEATING ELEMENTS WARRANTED AGAINST BURNOUT FOR ONE YEAR.

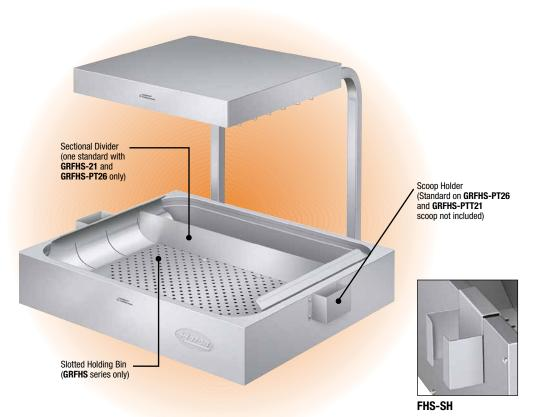
ONE YEAR ON-SITE PARTS AND LABOR WARRANTY, PLUS ONE ADDITIONAL YEAR PARTS-ONLY WARRANTY ON ALL GLO-RAY® METAL SHEATHED HEATING ELEMENTS.



120

620

13 lbs.





PT26-10BAG

**5PLTBOX** 

### **OPTIONS** (available at time of purchase only)

FHS-CUT	Right- or Left-Hand Cutout for Fry Basket (must specify side at time of order). Adds 111/16" (43 mm) to width
	of unit (CDELIC 1C O1 OC Modele only)

of unit (GRFHS-16, -21, -26 Models only)

INF Infinite Control (Metal Sheathed GRFS Models only)

HAL Halogen Bulb in lieu of standard Display Light (60 Watt)

#### ACCESSORIES (available for purchase at any time)

AUUESSUI	NES (avaliable for purchase at any time)
5PLTB0X	Five Pleat Hardcoated French Fry Box Ribbon – 191/4"W x 91/4"D x 2"H
8PLTBAG	Eight Pleat Hardcoated French Fry Bag Ribbon – 191/4"W x 91/4"D x 2"H
FHS4B0X	Four Pleat Hardcoated Fry Box Ribbon (GRFHS-16, -26) - 10¾"W x 5"D x 1¾"H
FHS5BAG	Five Pleat Hardcoated Fry Bag Ribbon (GRFHS-16, -26) – 111/4"W x 5"D x 17/4"H
FHS5B0X	Five Pleat Hardcoated Fry Box Ribbon (GRFHS-21) – 171/2"W x 5"D x 17/4"H
FHS7BAG	Seven Pleat Hardcoated Fry Bag Ribbon (GRFHS-21) - 17%"W x 5"D x 1%"H
PT26-10BAG	Ten Pleat Hardcoated Fry Bag Ribbon (GRFHS-PT26 and -PTT21) – 221/2"W x 5"D x 17/8"H
5BH	5" Side-by-Side Bag Holder (GRFHS-21)
FHS-SH	Scoop Holder (adds 11/4" to width of unit). One standard on GRFHS-PT26, -PTT21 Models, not available for
	GRFHS-22)
FHSDIV1	Sectional Divider (GRFHS-16, -26 and -PT16) – 16"W X 31/4"H


#### **FOOD PANS AND TRIVETS - PAGE 7**



#### **Food Pans And Trivets**







FOOD PANS		
Model	Description	
ALUM PAN	Half-Size Sheet Pan – 18"W x 13"D	
ST PAN 1/3	Third-Size Stainless Steel Pan – 12¾"W x 6¾"D x 2½"H	
ST PAN 1/2	Half-Size Stainless Steel Pan – 123/4"W x 103/6"D x 21/2"H	
ST PAN 2	Full-Size Stainless Steel Pan – 12¾"W x 20¾"D x 2½"H	
ST PAN 4	Full-Size Stainless Steel Pan – 123/4"W x 203/4"D x 4"H	

#### TRIVETS

Model Description


Wire Trivets Stainless -

 TRIVET (1/2)SS
 Half-Size - 10% "W x 7%"D


 TRIVET SS
 Full-Size - 10% "W x 18"D

#### **Paint Chip Sample Colors**

#### **DESIGNER COLORS**



#### GLOSS FINISHES



Colors are a representation and may not exactly match our colors. Consult factory for possible color matching options on these colors. Non-standard colors are non-returnable.



Scan with web-enabled mobile device to visit www.hatcocorp.com



Hatco Corporation
P.O. Box 340500 | Milwaukee WI 53234-0500 USA 800-558-0607 | 414-671-6350 | Fax: 800-543-7521 www.hatcocorp.com | equipsales@hatcocorp.com

May 2016